RF Wireless Single Color remote

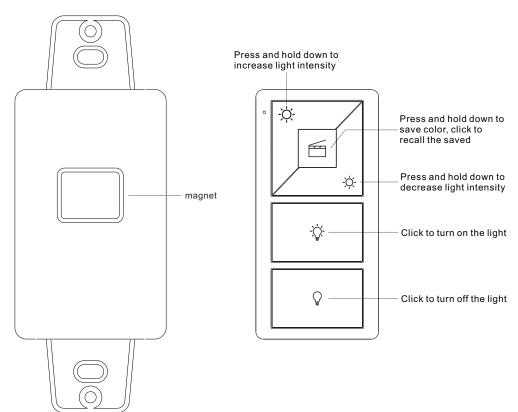




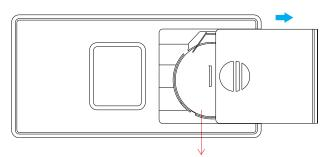


Important: Read All Instructions Prior to Installation

Function introduction



Bracket Front side



Note:Before the first use, please remove the protective film on the battery.

Back side

Product Data

70010021

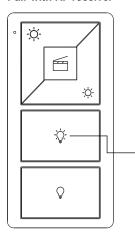
Output	RF signal
Operation Frequency	916.5MHz
Power Supply	3V(CR2032 battery)
Operating temperature	0-40°C
Relative humidity	8% to 80%
Dimensions	66x32.5x8.9mm

- · Control 1 zone of receiver
- · Single color controller
- Compatible with all universal series RF receivers
- 1 receiver can be paired by max 8 different remote controls.
- · Waterproof grade: IP20

Safety & Warnings

- This device contains a button lithium battery that shall be stored and disposed properly.
- DO NOT expose the device to moisture.

Pair with RF receiver



Step 1:Do wiring the RF receiver according to wiring diagram(please refer to the instruction of RF receiver that you would like to pair with.



Step 2:Click the "Learning Key" button on RF receiver or re-power on the receiver three times continuously to set it into pairing status

Step 3:Click any button on the remote(e.g. button),LED lights connected with the RF receiver flicker once means the receiver is paired with the remote successfully.

Note: one receiver can be paired with max 8 remote controls.

Installation

